

Play Surface

Safa Grass Safety Matting





Play Equipment & Surface Treatment Conformity

All Play Equipment and Surfacing within the Play Areas, the extent of which is shown on this plan is to be issued to Kompan Ireland Ltd for design risk assessment, installation and inspection.

All play items and surfacing is to comply with EN1176 and EN1177.

Final inspection is to be carried out independently by Play Servces Ireland Ltd (RoSPA approved inspector) prior to use by the public.

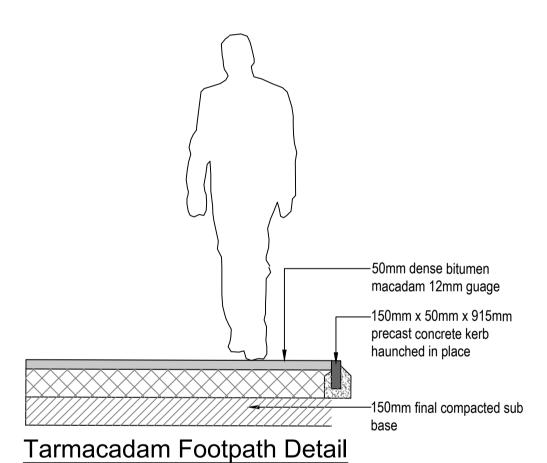
Feature 1
Natural Boulders with Rounded Edges

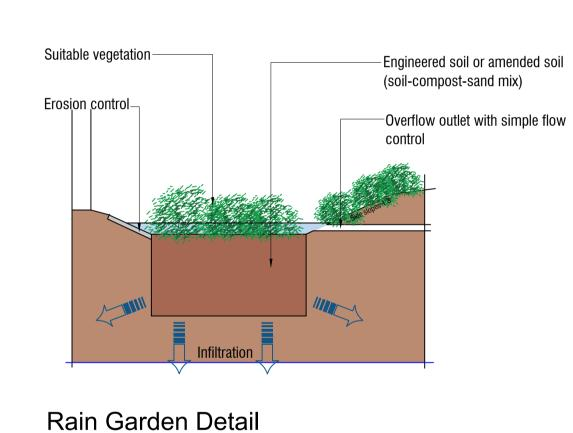
The state of the state

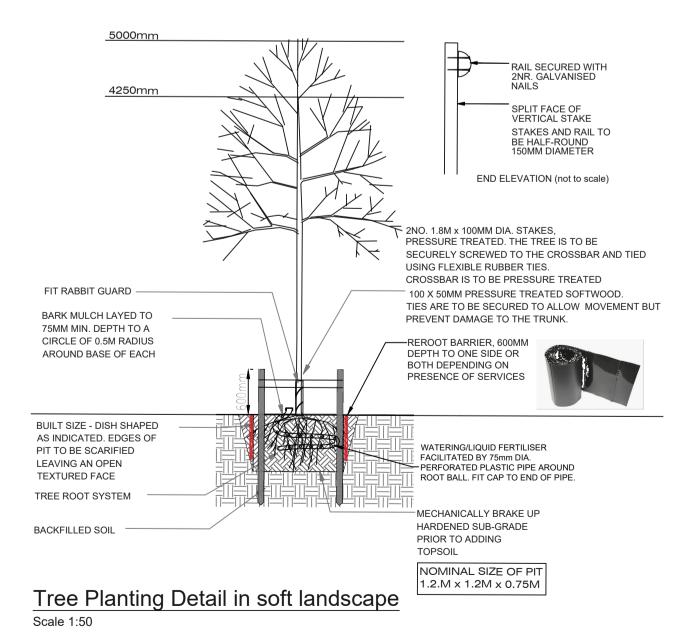


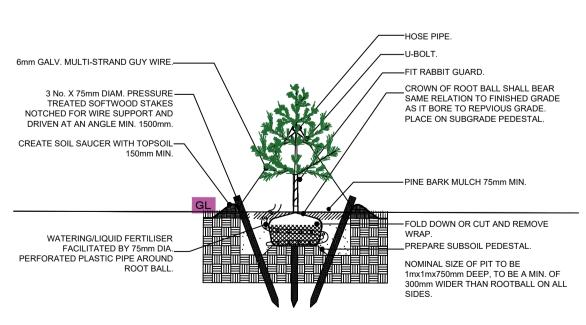


Seating

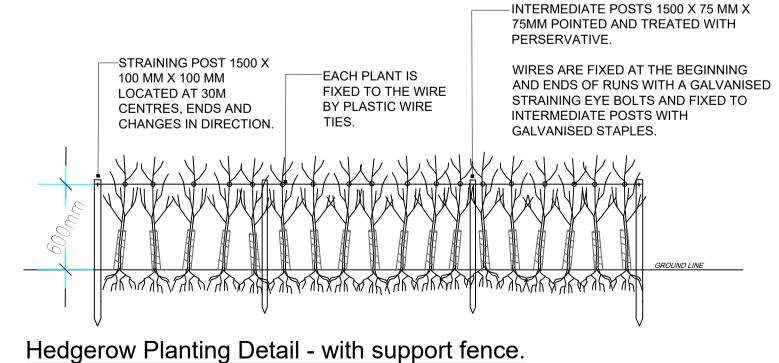




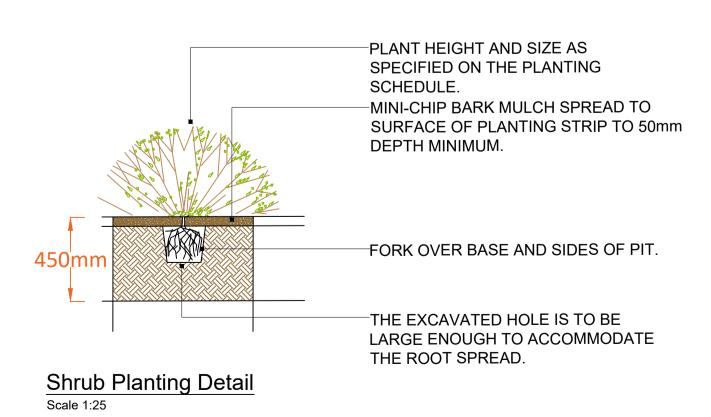








dgerow Planting Detail - with support fence.



No. Revision Date By PROPOSED DEVELOPEMENT AT EVIN'S MONASTEREVIN, CO. KILDARE		
MONASTEREVIN, CO. KILDARE		
Landmark BALLINAFAGH PROSPEROUS NAAS CO.KILDARE CO.KILDARE LANDSCAPE DETAILS	LANDSCAPE DETAILS	
Design & Consultancy Ltd. E:info@landmarkdesigns.ie Date: 17.10.2023 Job No: P750 Drawing No.	lo: Rev	ev:
Designed: GWEN TIERNEY Landscape Architect. Status: PLANNING Scale: NTS Drawn: GT	0)